

INFINITY CLASSIC 7800

All Aluminum Carriage Style Garage Doors





Formally marketed as Infinity Classic

VALUE



Door: Ltd Lifetime | Hardware: 5 yr |





Springs: 3 yr

- R-5.6 with Opt. Insulation
- Extruded Aluminum
- 2" Section Thickness

- 10 Colors
- 98 Panel + Window Designs

Thermal Rating Customizations Low Maintenance **Luxury Level**



Section Detail

SECTION DETAIL Infinity Classic panels are constructed using heavy duty commercial grade extruded aluminum stiles and rails. Framing members are mechanically fastened at joints creating an exceptionally high strength door frame. All doors are customizable with 66 panel and window combinations and include clear annealed glass.

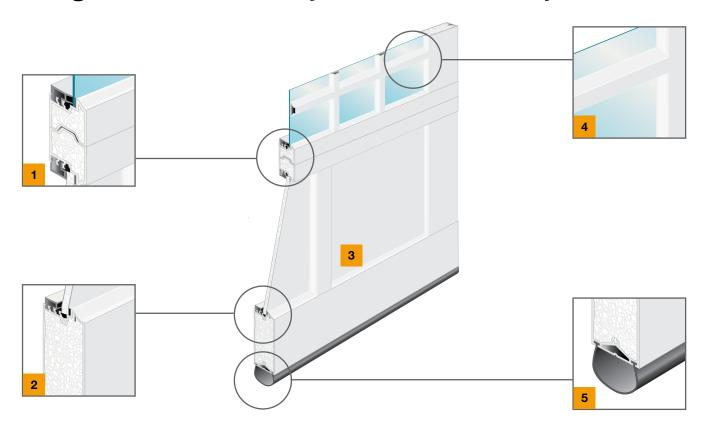
Left Facing Page Image: Model I30S in white polycron

III with clear glass.

Bottom Left Image: Close-up of a white aluminum panel with smooth texture.

Panel Features

The Industry Leader in Innovative Door Elegance, Durability, and Efficiency



Tongue & Groove Section Joints 1

Precisely designed thermally broken section joints reduce air infiltration and create weather tight seal.

Glazing Options 4

1/8" clear tempered glass is standard and 1/2" insulated glass is optional with various glass pane design options.

Standard Insulation 2

Framing members and aluminum panels have a polystyrene core insulation for thermal and acoustic advantages.

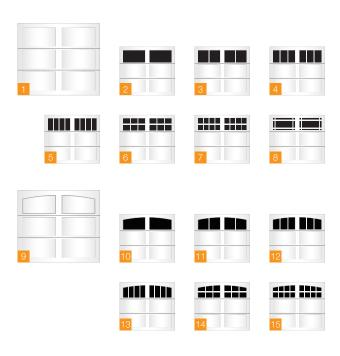
Bottom Weather Seal 5

Keeps out wind, rain, debris and other elements for added energy savings.

Aluminum Construction 3

Commercial grade extruded aluminum frame and design overlays are mechanically fastened at joints.

Panel Design Options



Model I008S VG / Mahogany wood grain finish shown.

1	1000S	9	1000A
2	I001S	10	I001A
3	1002S	11	1002A
4	1003S	12	I003A
5	1004S	13	I004A
6	1006S	14	1006A
7	1008S	15	I008A
8	1009S		

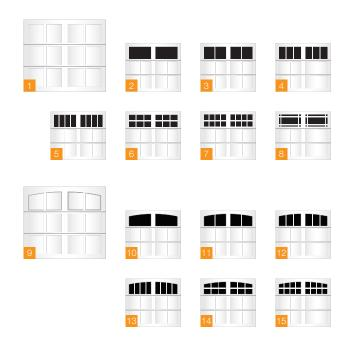


11

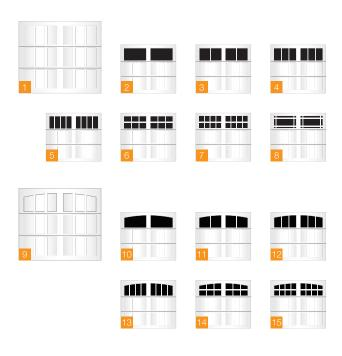
Model I103S / Field painted shown

1 I100S	9 I100A
² I101S	10 I101A
³ I102S	11 I102A
4 I103S	¹² I103A
⁵ I104S	¹³ I104A
6 I106S	14 I106A
7 I108S	15 I108A
8 11098	





Panel Design Options



12

Model I206C / Standard white shown

1	1200S	9	1200A
2	I201S	10	I201A
3	1202\$	11	I202A
4	I203S	12	1203A
5	I204S	13	I204A
6	I206S	14	I206A
7	I208S	15	I208A
8	I209S		

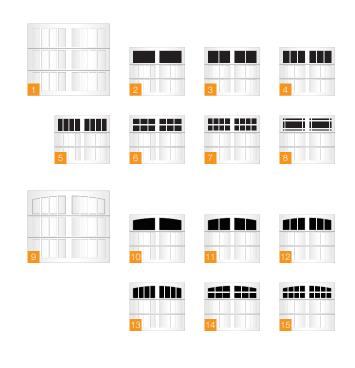


13

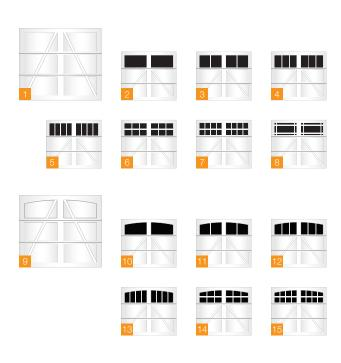
Model I308S / Standard white shown

1 I300S	9 I300A
² I301S	10 I301A
3 I302S	11 I302A
4 I303S	12 I303A
⁵ I304S	13 I304A
6 I306S	¹⁴ I306A
⁷ 1308S	15 I308A
8 I309S	





Panel Design Options





Model IA06S / Field painted shown


1	IA00S	9	IA00A
2	IA01S	10	IA01A
3	IA02S	11	IA02A
4	IA03S	12	IA03A
5	IA04S	13	IA04A
6	IA06S	14	IA06A
7	IA08S	15	IA08A
8	IA09S		

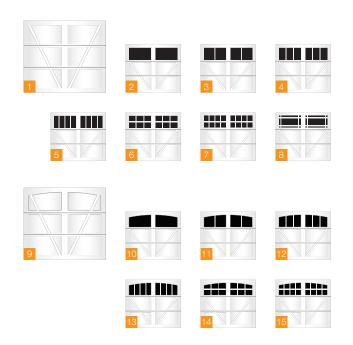


$| \bigvee$

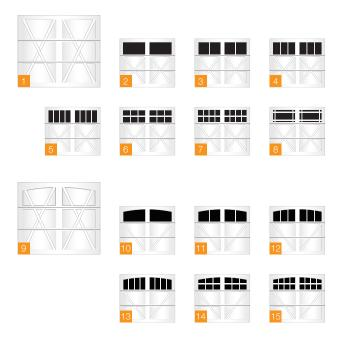
Model IV06S / Standard white shown

1	IV00S	9	IV00A
2	IV01S	10	IV01A
3	IV02S	11	IV02A
4	IV03S	12	IV03A
5	IV04S	13	IV04A
6	IV06S	14	IV06A
7	IV08S	15	IV08A
8	1\/nas		





Panel Design Options





Model IX08S / Standard white shown

1	IX00S	9	IX00A
2	IX01S	10	IX01A
3	IX02S	11	IX02A
4	IX03S	12	IX03A
5	IX04S	13	IX04A
6	IX06S	14	IX06A
7	IX08S	15	IX08A
8	IX09S		



Basic Designs


Hörmann Infinity Classic Doors are available in one inch increments up to 24 ft. wide and 16 ft. high with a maximum total door size of 336 sq. ft. For the most authentic replication of the original carriage house style, door heights up to 8 ft. are 3 sections. 32" is the maximum section height. Optional custom arches can be made to perfectly match your door opening or other custom header designs.



2-Panel Up to 10'0" Wide



3-Panel 10'1" to 13'0" Wide



4-Panel 13'1" to 20'0" Wide



Single Car 15'0" Radius



Double Car / 15'0" Radius 2-Arches (Standard)



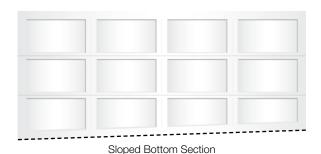
Double Car / 58'0" Radius 1-Arch (Optional)

Custom Designs

Our all aluminum Infinity Classic garage doors can be created with your home or structure's architecture in mind. Custom designs can be created, including custom section heights and windows in both the intermediate and top sections.

The door at right has 4 sections. Each section was made a different height to achieve the desired proportions. The two upper sections contain customized 8-lite windows with the top window section having a custom arch. The lower sections contain v-groove panels. Thisl116C custom door has a Walnut wood grain powder coat finish.

Scaled dimensioned drawings are available upon request for all custom and standard Infinity Classic designs.





Sloped Trailer Section




Sloped Options

Hörmann Door can custom manufacture sloped bottom sections or sloped trailer sections to fit an angular slope of the garage floor at the entryway. Limitations to size and finishes do apply. Please contact your Hörmann Door Dealer for more detailed information.

Note: The bottom of the door will typically hang down below the header, so full opening height clearance cannot be achieved.

Color Options



Wood Grain Options

CHOOSE YOUR BEST MATCH.


Panels are available in eight optional wood grain powder coat finishes look so realistic and natural that they are mistaken for real wood doors.



^{*} Stock wood grain colors have shorter lead times and are offered at a lower price

Powder Coated Hardware

Enhance the beauty of your door's interior with our optional powder coated track and operational hardware.






Glass Options



Decorative Hardware Options

Enhance the look of your garage door with our attractive powder coated decorative hardware kits.





- Deco Kit B Malleable Iron
- Deco Kit C Stamped Steel



FIVE PRODUCTION PLANTS, ONE FAMILY



Puyallup, WA - Sectional Doors



Montgomery, IL - Sectional Doors





As one of the world's leading manufacturers of doors we're committed to providing the best quality, value, and selection. Whether residential, commercial or industrial, we have the door you're looking for. Each Hörmann product gives you the perfect array of benefits and options to satisfy your customers.

Eastern and Central US

Toll Free: 877.654.6762 Email: info1@hormann.us Website: hormann.us

Western US

Toll Free: 800.522.2264 Email: info@northwestdoor.com Website: northwestdoor.com

Canada

Email: info@northwestdoorcanada.ca website: nwdca.ca

Follow us on social media







AVAILABLE FROM:

